

Conect

THE PERFECT DESK FOR SHARED WORKSPACES

The CONECT desks feature elegant bridge or loop legs and a worktop that sits slightly above the desk frame, creating a clean aesthetic and a sense of lightness.











The one-piece construction makes this the perfect desk for shared workspaces, and the starter/add-on system allows any number of CONECT desks to be joined together as required.



[o] 2 types of leg design



Bridge legs Fixed-height: H. 73.5 cm Height-adjustable: H. 62 to 86 cm



Loop legs Fixed height: H. 73.5 cm



Timeless & versatile

Individual desks D. 60 to 80 cm



Shared-structure desks D. 142 or 165 cm Single worktop or split worktop



•••••

Timeless design One-piece bridge or loop legs with rectangular section (60 x 30 mm) **Clean lines** Raised worktop to create a light, airy feel ••••••

Cable management Cable ports, scalloped edge, or top-access module



Configure CONECT

Configuration ideas





Maximise the work surface by placing a structural pedestal below the return

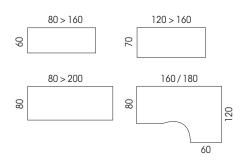


Store

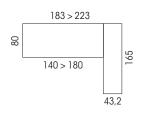
Add an easy-reach storage unit to get more work surface and extra storage



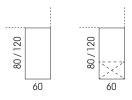
Individual desks



Individual desks with storage units



Returns



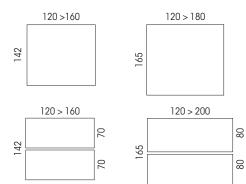




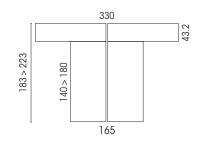
Choose a shared-structure desk with a single worktop so you can use it as a meeting table too

Shared-structure desks

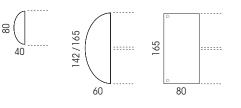
- sliding worktop version also available




Shared-structure desks with storage units



Extension units





Shade card

Melamine Worktops (thk 25 mm)



Metal Legs



PRICE P.38 Details and availability

